# Different dietary fibre sources and risks of colorectal cancer and adenoma: a dose-response meta-analysis of prospective studies

Hannah Oh<sup>1,2</sup><sup>†</sup>, Hanseul Kim<sup>3</sup><sup>†</sup>, Dong Hoon Lee<sup>4</sup>, Ariel Lee<sup>5</sup>, Edward L. Giovannucci<sup>4,6</sup>, Seok-Seong Kang<sup>7</sup><sup>\*</sup><sup>‡</sup> and NaNa Keum<sup>4,7</sup><sup>\*</sup><sup>‡</sup>

<sup>1</sup>Division of Health Policy and Management, College of Health Sciences, Korea University, Seoul, South Korea

<sup>2</sup>Department of Public Health Sciences, Graduate School, Korea University, Seoul, South Korea

<sup>3</sup>Department of Epidemiology, Harvard T.H. Chan School of Public Health, Boston, MA 02115, USA

<sup>4</sup>Department of Nutrition, Harvard T.H. Chan School of Public Health, Boston, MA 02115, USA

<sup>5</sup>Dartmouth College, Hanover, NH, USA

<sup>6</sup>Channing Division of Network Medicine, Department of Medicine, Brigham and Women's Hospital, and Harvard Medical School, Boston, MA 02115, USA

<sup>7</sup>Department of Food Science and Biotechnology, Dongguk University, Goyang, South Korea

(Submitted 14 January 2019 - Final revision received 8 June 2019 - Accepted 10 June 2019; First published online 2 July 2019)

# Abstract

NS British Journal of Nutrition

Dietary fibre is believed to provide important health benefits including protection from colorectal cancer. However, the evidence on the relationships with different dietary fibre sources is mixed and little is known about which fibre source provides the greatest benefits. We conducted a dose-response meta-analysis of prospective cohorts to summarise the relationships of different fibre sources with colorectal cancer and adenoma risks. Analyses were restricted to publications that reported all fibre sources (cereals, vegetables, fruits, legumes) to increase comparability between results. PubMed and Embase were searched through August 2018 to identify relevant studies. The summary relative risks (RR) and 95% CI were estimated using a random-effects model. This analysis included a total of ten prospective studies. The summary RR of colorectal cancer associated with each 10 g/d increase in fibre intake were 0.91 (95% CI 0.82, 1.00;  $t^2 = 0$ %) for cereal fibre, 0.95 (95% CI 0.87, 1.03,  $t^2 = 0$ %) for vegetable fibre, 0.91 (95% CI 0.78, 1.06,  $t^2 = 43$ %) for fruit fibre and 0.84 (95% CI 0.63, 1.13,  $t^2 = 45$ %) for legume fibre. For cereal fibre, the association with colorectal cancer risk remained statistically significant after adjustment for folate intake (RR 0.89, 95% CI 0.80, 0.99,  $t^2 = 2$ %). For vegetable and fruit fibres, the dose-response curve suggested evidence of non-linearity. All fibre sources were inversely associated with incident adenoma (per 10 g/d increase: RR 0.81 (95% CI 0.54, 1.21) cereals, 0.84 (95% CI 0.71, 0.98) for vegetables, 0.78 (95% CI 0.65, 0.93) for fruits) but not associated with recurrent adenoma. Our data suggest that, although all fibre sources may provide some benefits, the evidence for colorectal cancer prevention is strongest for fibre from cereals/grains.

# Key words: Fibre: Colorectal cancer: Colorectal adenoma: Meta-analyses

Dietary fibre is the part of plant foods or complex carbohydrates (e.g. cellulose, lignin) that is not digestible or absorbable by humans. Despite its minimal contribution to total energy, dietary fibre is believed to provide important health benefits including protection from colorectal cancer. Cumulative evidence, especially those from large prospective cohort studies including the European Prospective Investigation into Cancer and Nutrition (EPIC)<sup>(1,2)</sup> and the Prostate, Lung, Colorectal, and Ovarian Cancer Screening Trial (PLCO)<sup>(3)</sup>, supports an inverse

association between total dietary fibre intake and colorectal cancer risk<sup>(4–6)</sup>. A previous meta-analysis of sixteen prospective studies estimated a 10 % lower colorectal cancer risk associated with every 10 g/d intake of total dietary fibre<sup>(6)</sup>. In the World Cancer Research Fund/American Institute for Cancer Research 2018 Report<sup>(7)</sup>, the evidence for dietary fibre (defined as including both naturally occurring and added fibres) and colorectal cancer was considered 'probable.' Dietary fibre may influence colorectal cancer risk by increasing stool bulk, diluting faecal

Abbreviation: RR, relative risk.

<sup>\*</sup> Corresponding authors: N. Keum, fax +1 617 432 2435, email nak212@mail.harvard.edu; S.-S. Kang, email sskang@dongguk.edu

<sup>†</sup> These authors contributed equally as co-first authors.

<sup>‡</sup> These authors contributed equally as co-corresponding authors.

#### 606

carcinogens in the colonic lumen, shortening transit time of faeces through the bowel<sup>(8,9)</sup> and binding secondary bile acids which may otherwise act as tumour promoters<sup>(10,11)</sup>. Fibre can also undergo bacterial fermentation to lower luminal pH<sup>(12)</sup> and produce SCFA with anticarcinogenic properties<sup>(11,13-15)</sup>. Moreover, recent studies suggest that dietary fibre increases microbiota diversity in the gut<sup>(16)</sup> and that gut microbiota are associated with colorectal cancer risk<sup>(17-19)</sup>. The protective effects of fibre may act upon different stages of carcinogenesis: the initial formation of adenomas (precancerous lesions), the growth of adenomas and the development of cancer. Although little is known about the effect of fibre on early stages of transformation to malignancy, some studies have reported a lower incidence of adenoma associated with highest (v. lowest) levels of total dietary fibre intake<sup>(20-23)</sup>. In a previous metaanalysis<sup>(24)</sup>, a 34 % lower adenoma risk was associated with total dietary fibre intake in the analysis of case-control studies but no association was found in the analysis of cohort studies.

Major food sources of dietary fibre are cereals/grains, vegetables, fruits and legumes. Dietary fibres from different food sources are heterogeneous in respect to chemical composition, physicochemical properties and solubility and thus are hypothesised to present varying degrees of anticarcinogenic properties. However, the evidence on the relationships of dietary fibre intake from different food sources with colorectal cancer and adenoma risks is mixed. Further, little is known about the shape of the relationships (e.g. linear, U-shape) as well as the relative importance of fibre source. A previous meta-analysis that evaluated fibre intakes from different food sources (cereals, vegetables, fruits and legumes) reported a statistically significant inverse association with cereal fibre only<sup>(6)</sup>. It is unknown whether the variation in significant associations observed by fibre source was due to differences in statistical power (e.g. number of studies included) and participant characteristics among studies included, or due to putative biological differences between fibres from different food sources. In the present study, we conducted a meta-analysis by restricting analyses to publications that reported all fibre sources (cereal/grain, vegetable, fruit, legume) to increase the comparability between the results. We also included additional studies that were not part of the previous meta-analysis. Further, we performed linear and non-linear dose-response meta-analyses to explore the shapes of the relationships and to quantify the risk associated with specific levels of fibre intake.

# Methods

NS British Journal of Nutrition

The Meta-analysis Of Observational Studies in Epidemiology (MOOSE) checklist<sup>(25)</sup> was closely followed for the design, analysis and reporting of this meta-analysis. H. K. conducted literature search, study selection and data extraction, and D. H. L. checked for accuracy.

# Search strategy and study selection

Studies published up to August 2018 were identified by searching PubMed and Embase databases. The detailed search terms used for PubMed and Embase are provided in online Supplementary Table S1. To be included in our meta-analysis, studies had to be prospective cohorts. Language was limited to English. When multiple publications were from the same study, we used the publication that was most recently published. For dose–response meta-analysis, studies had to provide a quantitative measure of fibre intake for at least three categories with relative risk (RR) estimates (hazard ratios, OR or risk ratios) and 95% CI, category-specific or total number of cases, and category-specific or total number of non-cases or person-years.

We initially searched for studies on fibre intake and outcomes including colorectal adenoma, colorectal cancer and colorectal cancer survival or mortality. However, because there were not enough studies that reported association of different fibre sources and cancer survival or mortality, we only included studies on adenoma and cancer outcomes. For colorectal cancer studies, we included publications that reported all four fibre sources (cereal/grain fibre, vegetable fibre, fruit fibre and legume fibre). However, for adenoma studies, we included publications that reported three fibre sources (cereal/grain fibre, vegetable fibre and fruit fibre), because there were only few studies that reported all four. There was a total of ten publications (six for colorectal cancer, five for adenoma) eligible for this dose–response meta-analysis. Study selection procedure is summarised in Fig. 1.

## Data extraction

For each study, we extracted the following data: first author's last name, publication year, study design, study population, sex, average follow-up period, quantity of intake, number of cases, number of non-cases, most fully adjusted RR and corresponding 95 % CI, and adjustment variables. The extracted data are shown in Tables 1 (for colorectal cancer incidence) and 2 (for colorectal adenoma incidence).

# Statistical analysis

Linear and non-linear dose-response meta-analyses were conducted for colorectal cancer, incident adenoma and recurrent adenoma risk. For linear dose-response meta-analyses, we used the methods described by Greenland and Longnecker<sup>(26)</sup> to compute study-specific slopes (linear trends) and 95% CI from the natural logs of the RR and CI extracted across categories of dietary fibre intake. In estimating study-specific linear trends, several approximations were made: the midpoint of dietary fibre intake in each category was assigned to the corresponding RR; the width of the open-ended extreme categories was assumed to be same as that of the adjacent interval; when quantile-based studies did not provide the distributions of cases and person-years (or non-cases), total cases and person-years were equally divided across the quantiles. Then, the estimated studyspecific RR and variances were pooled using the DerSimonian-Laird random-effects models<sup>(27)</sup> to estimate the summary RR and 95 % CI. For each dietary fibre source, forest plots of the linear dose-response meta-analysis were presented for RR and 95% CI associated with each 10 g/d increment in dietary fibre intake.

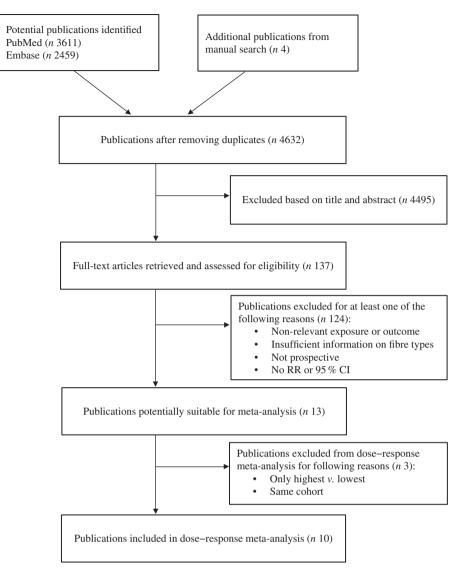


Fig. 1. Flow chart of study selection. RR, relative risk.

To examine the potential non-linear relationships of individual fibre sources with colorectal cancer risk, non-linear doseresponse meta-analysis was conducted using restricted cubic spline approach<sup>(28,29)</sup>. For each study, cubic splines were modelled with three knots fixed at 10th, 50th and 90th percentiles of the distribution of fibre intake, accounting for correlation across category-specific RR and 95% CI within each study<sup>(28)</sup>. The reference was set to the lowest value of the reported fibre intake. Then, the derived curves were combined using multivariate random-effects meta-analysis<sup>(30)</sup>. The P value for non-linearity was obtained from the test of the null hypothesis that the regression coefficient of the second spline transformation was equal to zero. We performed non-linear dose-response meta-analyses when there were at least five studies. For this reason, we did not perform non-linear dose-response meta-analysis for incident and recurrent adenomas because there were few studies.

Heterogeneity in the relationship across studies was assessed by Cochran's Q test<sup>(31)</sup> and quantified by  $I^2$ , the percentage of total variation across studies that is attributable to true heterogeneity rather than to chance<sup>(32)</sup>. To identify sources of heterogeneity and assess study quality, subgroup analyses and meta-regression were conducted based on linear dose–response meta-analysis by *a priori* selected variables related to etiologic heterogeneity, potential effect modifiers and methodological characteristics. Potential for small study effects<sup>(33,34)</sup>, such as publication bias, was tested using Egger's test<sup>(35)</sup>. Diverse sensitivity analyses including the influence analysis were performed to check robustness of the results.

For statistical significance, two-sided significance level was set at  $\alpha = 0.05$ . All statistical analyses were conducted using STATA 12 (StataCorp).

# Results

After screening 4632 publications, ten prospective studies (six for colorectal cancer<sup>(2,3,5,36–38)</sup>, four for incident adenoma<sup>(3,21,39,40)</sup>, two for recurrent adenoma<sup>(3,41)</sup>) were identified and included in this dose–response meta-analysis.

H. Oh et al.

### Table 1. Prospective studies of fibre intake and colorectal cancer incidence

| Study, year, country  | Study name         | Study population    | Number of cases | Average<br>follow-up | Exposure               | Dose (highest v. lowest categories)* | RR   | 95 % CI    | Adjustment for confounders                  |
|-----------------------|--------------------|---------------------|-----------------|----------------------|------------------------|--------------------------------------|------|------------|---|
| Kunzmann,             | Prostate, Lung,    | 57 774 men and      | 733 cases       | 12.1                 | Cereal fibre           | 5.4 v. 2.3 g/4184 kJ per d           | 1.04 | 0.87, 1.25 | Age, sex, centre, race, total energy        |
| 2015,                 | Colorectal, and    | women; age 55-      |                 | years                | Vegetable fibre        | 6 4 v. 2 8 g/4184 kJ per d           | 0.97 | 0.81, 1.17 | intake, year of follow-up screening,        |
| USA <sup>(3)</sup>    | Ovarian Cancer     | 74 years            |                 | 5                    | Fruit fibre            | 3.8 v. 1.0 g/4184 kJ per d           | 0.81 | 0.67, 0.99 | adenoma, adequate screening,                |
|                       | Screening Trial    | ,                   |                 |                      | Legume fibre           | 2.1 v. 0.7 g/4184 kJ per d           | 0.93 | 0.77, 1.12 | smoking history and processed meat intake   |
| Nomura,               | Multiethnic Cohort | 85 903 men and      | 1138 cases for  | 7.3                  | Grain fibre, men       | 15.6 <i>v</i> . 2.8 g/d              | 0.86 | 0.69, 1.07 | Age, ethnicity, time since cohort           |
| 2007.                 |                    | 105 108 women;      | men and 972     | vears                | Vegetable fibre, men   | 18.4 v. 3.0 g/d                      | 0.78 | 0.62, 0.97 | entry, family history of colorectal         |
| USA <sup>(5)</sup>    |                    | age 45–75           | cases for       | 5                    | Fruit fibre, men       | 12.6 v. 0.9 g/d                      | 0.78 | 0.63, 0.97 | cancer, history of colorectal polyp,        |
|                       |                    | vears               | women           |                      | Legume fibre, men      | 7.6 v. 0.3 g/d                       | 0.87 | 0.68, 1.10 | pack-years of cigarette smoking,            |
|                       |                    | <b>j</b>            |                 |                      | Grain fibre, women     | 14.0 <i>v</i> . 2.4 g/d              | 1.00 | 0.78, 1.27 | BMI, hours of vigorous activity,            |
|                       |                    |                     |                 |                      | Vegetable fibre, women | 17.2 v. 3.0 g/d                      | 0.95 | 0.75, 1.20 | aspirin use, multivitamin use,              |
|                       |                    |                     |                 |                      | Fruit fibre, women     | 14.0 v. 1.2 g/d                      | 0.82 | 0.64, 1.05 | replacement hormone use (women),            |
|                       |                    |                     |                 |                      | Legume fibre, women    | 5.8 v. 0.2 g/d                       | 1.16 | 0.90, 1.49 | alcohol, red meat, folate, vitamin D and Ca |
| Schatzkin,            | NIH-AARP Diet and  | 291 988 men         | 2974 cases      | 5 years              | Grain fibre            | 5 7 v. 1 7 g/4184 kJ per d           | 0.86 | 0.76, 0.98 | Age, sex, physical activity, smoking,       |
| 2007,                 | Health Study       | and 197 623         |                 | · , · · · ·          | Vegetable fibre        | 6.0 v. 1.7 g/4184 kJ per d           | 1.01 | 0.89, 1.15 | menopausal hormone therapy use              |
| USA <sup>(36)</sup>   | ···· <b>·</b>      | women; age 50-      |                 |                      | Fruit fibre            | 4.8 v. 0.5 g/4184 kJ per d           | 1.08 | 0.95, 1.23 | (women), red meat, Ca, folate, and          |
|                       |                    | 71 years            |                 |                      | Bean fibre             | 2·3 v. 0·2 g/4184 kJ per d           | 0.93 | 0.83, 1.04 | total energy                                |
| Bingham,              | European           | 519 978 men         | 1721 cases      | 6.2                  | Cereal fibre           | 13 1 v. 6 6 g/d for men; 9 2 v.      | 0.93 | 0.76, 1.15 | Age, sex, energy from nonfat                |
| 2005.                 | Prospective        | and women; age      |                 | years                |                        | 4.9 g/d for women                    |      | ,          | sources, energy from fat sources,           |
| Europe <sup>(2)</sup> | Investigation into | 25–70 years         |                 | ,                    | Vegetable fibre        | 5.3 v. 2.7 g/d for men; 5.4 v.       | 0.94 | 0.76, 1.16 | height, weight, centre, folate,             |
|                       | Cancer and         | ,                   |                 |                      | 0                      | 2.8 g/d for women                    |      | ,          | physical activity, alcohol                  |
|                       | Nutrition          |                     |                 |                      | Fruit fibre            | 5.3 v. 2.7 g/d for men; 5.4 v.       | 0.81 | 0.68, 0.97 | consumption, smoking status,                |
|                       |                    |                     |                 |                      |                        | 2.8 g/d for women                    |      |            | education level and intakes of meat         |
|                       |                    |                     |                 |                      | Legume fibre           | 1.9 v. 0.0 g/d for men; 1.0 v.       | 0.98 | 0.82, 1.17 | and processed meat                          |
|                       |                    |                     |                 |                      | 0                      | 0.0 g/d for women                    |      | ,          | •   |
| Lin, 2005,            | The Women's        | 36 976 women;       | 223 cases       | 10 years             | Cereal fibre           | 6.1 v. 3.1 g/d                       | 0.97 | 0.66, 1.42 | Age, randomised treatment                   |
| USA <sup>(37)</sup>   | Health Study       | age $\geq$ 45 years |                 | , .                  | Vegetable fibre        | 8.0 v. 5.9 g/d                       | 1.00 | 0.65, 1.56 | assignment, BMI, family history of          |
|                       | ···· <b>·</b>      |                     |                 |                      | Fruit fibre            | 6.0 v. 2.5 g/d                       | 1.00 | 0.67, 1.49 | colorectal cancer, history of colon         |
|                       |                    |                     |                 |                      | Legume fibre           | 1.8 v. 0.4 g/d                       | 0.60 | 0.40, 0.91 | polyps, physical activity, smoking          |
|                       |                    |                     |                 |                      | - 3                    | 3                                    |      | ,          | status, aspirin, red meat intake,           |
|                       |                    |                     |                 |                      |                        |                                      |      |            | alcohol, total energy intake,               |
|                       |                    |                     |                 |                      |                        |                                      |      |            | menopausal status, baseline                 |
|                       |                    |                     |                 |                      |                        |                                      |      |            | postmenopausal hormone therapy              |
|                       |                    |                     |                 |                      |                        |                                      |      |            | use, folate and multivitamin use            |
| Mai, 2003,            | Breast Cancer      | 45 491 women;       | 487 cases       | 8.5                  | Grain fibre            | 6·6 v. 1·3 g/4184 kJ per d           | 1.02 | 0.76, 1.37 | Age, non-steriodal antiinflammatory         |
| USA <sup>(38)</sup>   | Detection          | mean age 62         |                 | years                | Vegetable fibre        | 4.9 v. 1.0 g/4184 kJ per d           | 0.92 | 0.69, 1.21 | drug, smoking, alcohol, Ca, vitamin         |
| 0.011                 | Demonstration      | years               |                 | Juio                 | Fruit fibre            | 5.4 v. 0.5 g/4184 kJ per d           | 1.10 | 0.83, 1.46 | D, red meat, height, BMI and                |
|                       | Project            | , 5010              |                 |                      | Bean fibre             | 2.5 v. 0.1 g/4184 kJ per d           | 0.84 | 0.63, 1.10 | education                                   |
|                       | 1 10/001           |                     |                 |                      |                        |                                      | 0.04 | 0.00, 1.10 | Guuduion                                    |

RR, relative risk; NIH-AARP, National Institutes of Health-American Association of Retired Persons.

\* Note: 4184 kJ = 1000 kcal.

Table 2. Prospective studies of fibre intake and colorectal adenoma incidence

| Study, year, country                  | Study name   | Study population  | Number of cases                                | Average<br>follow-up                             | Exposure   | Dose (highest <i>v</i> . lowest categories)* | RR   | 95 % CI         | Adjustment for confounders   |
|---------------------------------------|--|---|--|--|--|--|------|-----------------|--|
| Kunzmann,<br>2015, USA <sup>(3)</sup> | Prostate,<br>Lung,<br>Colorectal,<br>and Ovarian<br>Cancer<br>Screening<br>Trial | women for<br>incident<br>colorectal<br>adenoma;<br>1667 men<br>and<br>women for<br>recurrent<br>colorectal<br>adenoma;<br>age 55– | 1004 incident<br>cases; 738<br>recurrent cases | 5 years  | Cereal fibre, incident   | 5.4 v. 2.4 g/4184 kJ per d                   | 0.78 | 0.66, 0.92      | Incident: age, study centre, sex, ethnicity,   |
|                                       |  |   |  | for<br>incident;<br>10 years<br>for<br>recurrent | Vegetable fibre,<br>incident   | 6·4 v. 2·9 g/4184 kJ per d                   | 0.90 | 0.76, 1.08      | total energy intake, energy by using the nutrient-<br>density method, smoking status, alcohol intake   |
|                                       |  |   |  |  | Fruit fibre, incident<br>Cereal fibre,<br>recurrent<br>Vegetable fibre,<br>recurrent | 3.9 v. 1.0 g/4184 kJ per d                   | 0.85 | 0.71, 1.01      | and total folate intake Recurrent: age, study  |
|                                       |  |   |  |  |  | 5.4 v. 2.4 g/4184 kJ per d                   | 1.21 | 0.88, 1.67      | centre, sex, ethnicity, total energy intake, energy<br>by using the nutrient-density method, education,  |
|                                       |  |   |  |  |  | 6·4 v. 2·9 g/4184 kJ per d                   | 1.06 | 0.78, 1.46      | smoking status, alcohol intake, supplemental C<br>intake, dietary Ca intake, processed meat intak<br>total folate intake, hormone replacement therap<br>use and number of surveillance endoscopies               |
|                                       |  |   |  |  | Fruit fibre, recurrent   | 3·9 <i>v</i> . 1·0 g/4184 kJ per d           | 0.98 | 0.70, 1.37      |  |
| Tantamango,                           | Adventist  | 74 years<br>2818 men  | 441 incident cases                             | 26 years   | Grain fibre  | 2.4 <i>v</i> . 1.1 g/d                       | 0.83 | 0.60, 1.16      | Age, sex, BMI, education, physical activity level,   |
| 2011, USA <sup>(21)</sup>             | Health<br>Study-1 and<br>Adventist<br>Health<br>Study-2                          | and<br>women  | 441 Incluent cases                             | 20 years   | Vegetable fibre  | 8.0 v. 2.5 g/d                               | 0.63 | 0.48, 0.96      | alcohol, meat intake and all sources of fibre  |
|                                       |  |   |  |  | Fruit fibre  | 7·9 v. 1·5 g/d                               | 1.07 | ,               |  |
| Jacobs,                               | Wheat Bran   | 1304 men  | 638 recurrent cases                            | 3 years  | Cereal fibre   | 8·8 <i>v</i> . 1·4 g/d                       | 0.84 | 0.59, 1.19      | History of polyps prior to baseline colonoscopy,   |
| 2002, USA <sup>(41)</sup>             | Fibre trial  | and<br>women  |  |  | Vegetable fibre  | 6.8 v. 1.5 g/d                               | 1.34 | 0.94, 1.91      | age, sex, number of colonoscopies, aspirin, Ca   |
|                                       |  |   |  |  | Fruit fibre  | 11.5 <i>v</i> . 1.5 g/d                      | 0.92 | 0.64, 1.32      | and number of baseline adenomas  |
| Fuchs, 1999,                          | Nurses'  | 27 530  | 1012 incident cases                            | 16 years   | Cereal fibre   | 4·8 <i>v</i> . 1·0 g/d                       | 0.92 | 0.75, 1.14      | Age, smoking status, BMI, physical activity,   |
| USA <sup>(39)</sup>                   | Health Study   | women;<br>age 30–<br>55 years   |  |  | Vegetable fibre  | 10.0 v. 2.7 g/d                              | 0.89 | 0.71, 1.12      | aspirin, colorectal cancer in parent or sibling,   |
|                                       |  |   |  |  | Fruit fibre  | 7·2 <i>v</i> . 0·8 g/d                       | 0.85 | 0.85 0.68, 1.06 | screening endoscopy during study period,<br>history of colorectal adenoma, servings of beef,<br>pork, or lamb as main dish, alcohol, folate,<br>methionine, Ca, vitamin D and two other food<br>sources of fibre |
| Platz, 1997,<br>USA <sup>(40)</sup>   | Professionals<br>Follow-up   |   | 690 incident cases                             | 8 years  | Cereal fibre   | 10.6 <i>v</i> . 2.1 g/d                      | 1.20 | 0.86, 1.66      | Age, endoscopy prior to 1986, family history of  |
|                                       |  |   |  |  | Vegetable fibre  | 11.5 v. 3.2 g/d                              | 0.93 | 0.67, 1.30      | colorectal cancer, BMI, pack-years smoked,   |
|                                       |  |   |  |  | Fruit fibre  | 8·4 <i>v</i> . 1·3 g/d                       | 0.81 | 0.59, 1.11      | multivitamin use, physical activity, regular aspirin<br>use and intakes of energy, alcohol, red meat,<br>folate and methionine   |

RR, relative risk.

\* Note: 4184 kJ = 1000 kcal.

609

Of these, nine studies were from the United States<sup>(3,5,21,36-41)</sup> and one study was from Europe<sup>(2)</sup>.

# Colorectal cancer

A total of 8248 colorectal cancer cases from 1 340 841 participants were included in the meta-analyses of four different dietary fibre sources (cereal/grain, vegetable, fruit, legume fibres) in relation to colorectal cancer risk.

*Cereal/grain fibre*. For cereal/grain fibre, each 10 g/d increase in intake was associated with a 9% decreased risk of colorectal cancer (RR 0.91, 95% CI 0.82, 1.00) with no evidence of heterogeneity ( $I^2 = 0$ %, P = 0.50) (Fig. 2(a)). Small study effects, such as publication bias, were not indicated by Egger's test (P = 0.79). In the non-linear dose–response meta-analysis, the dose–response curve suggested no evidence of non-linearity ( $P_{non-linearity} = 0.34$ ) (Fig. 2(b)).

*Vegetable fibre.* The summary RR for each 10 g/d increase in dietary intake of vegetable fibre was 0.95 (95% CI 0.87, 1.03) with no evidence of heterogeneity ( $I^2 = 0$ %, P = 0.75) (Fig. 2(c)). Small study effects, such as publication bias, were not evident with Egger's test (P = 0.59). In the non-linear dose–response meta-analysis, there was evidence of non-linearity ( $P_{non-linearity} = 0.001$ ) with no further reduction in risk (e.g. plateau effect) beyond 7 g/d intake of vegetable fibre (Fig. 2(d)).

*Fruit fibre*. The summary RR for each 10 g/d increase in dietary intake of fruit fibre was 0.91 (95% CI 0.78, 1.06) with moderate to high heterogeneity ( $I^2 = 43\%$ , P = 0.11) (Fig. 2(e)). Small study effects, such as publication bias, were not evident with Egger's test (P = 0.55). In the non-linear dose–response meta-analysis, there was evidence of non-linearity for the relationship between vegetable fibre intake and colorectal cancer risk ( $P_{non-linearity} < 0.001$ ) with no further evidence for risk reduction beyond 5 g/d intake (Fig. 2(f)).

*Legume fibre*. The summary RR of colorectal cancer for each 10 g/d increase in dietary intake of legume fibre was 0.84 (95 % CI 0.63, 1.13) with moderate to high heterogeneity ( $I^2 = 45$  %, P = 0.09) (Fig. 2(g)). Small study effects, such as publication bias, were not evident with Egger's test (P = 0.22). In the non-linear dose–response meta-analysis, the dose–response curve suggested no evidence of non-linearity ( $P_{non-linearity} = 0.12$ ) (Fig. 2(h)).

Subgroup and sensitivity analyses. To evaluate the role of confounding by folate intake, we conducted a subgroup analysis by folate adjustment. For cereal/grain fibre intake, the inverse association was observed in the folate-adjusted stratum only (summary RR 0.89, 95% CI 0.80, 0.99) (online Supplementary Fig. S1). For legume and fruit fibres intake, the summary RR was slightly attenuated in the folate-adjusted stratum compared with folate-unadjusted stratum, whereas for vegetable fibre the association was similar in both strata. Because dietary fibres with different solubility and chemical properties may influence cancer risk at different location, we examined the associations between dietary fibre and colorectal cancer risk by location of cancer. The marginally significant inverse associations were observed with distal (summary RR 0.80, 95 % CI 0.62, 1.03) and rectal (summary RR 0.85, 95 % CI 0.71, 1.01) cancers but no association was found with proximal cancer (RR 1.00, 95% CI 0.90, 1.12) (online Supplementary Fig. S2). Results did not change materially in sensitivity analyses including a large pooling project and simultaneously excluding two individual studies that contributed to the pooling project (online Supplementary Fig. S3).

# Colorectal adenoma

A total of 3147 of incident adenoma (adenoma diagnosed during the follow-up among individuals with no personal history of adenoma at baseline) and 1376 recurrent adenoma (adenoma diagnosed during the follow-up among individuals who had a prior diagnosis of adenoma) cases from 66 747 participants were included in the meta-analyses of three different dietary fibre sources (cereal/grain, vegetable, fruit fibres) in relation to colorectal adenoma risk.

*Cereal/grain fibre*. The summary RR for each 10 g/d increase in dietary intake of cereal/grain fibre was 0.81 (95% CI 0.54, 1.21) for incident colorectal adenoma and 1.03 (95% CI 0.62, 1.71) for recurrent adenomas with moderate to high heterogeneity ( $l^2 = 65\%$ , P = 0.03;  $l^2 = 56\%$ , P = 0.13; respectively) (Fig. 3(a)). Small study effects, such as publication bias, were not evident with Egger's test (P = 0.83 incident).

*Vegetable fibre*. Each 10 g/d increase in dietary intake of vegetable fibre was statistically significantly associated with a 16% reduced risk of incident colorectal adenoma (OR 0.84, 95% CI 0.71, 0.98) with no evidence of heterogeneity ( $f^2 = 0$ %, P = 0.46) (Fig. 3(b)). For recurrent adenomas, the summary RR for each 10 g/d increase in dietary intake of vegetable fibre was 1.37 (95% CI 0.79, 2.37) with moderate to high heterogeneity ( $f^2 = 54$ %, P = 0.14). Small study effects, such as publication bias, were not evident with Egger's test (P = 0.36 incident).

*Fruit fibre*. Each 10 g/d increase in dietary intake of fruit fibre was statistically significantly associated with a 22 % reduced risk of incident colorectal adenoma (OR 0.78, 95 % CI 0.65, 0.93) with no evidence of heterogeneity ( $I^2 = 0$  %, P = 0.73) (Fig. 3(c)). For recurrent adenomas, the summary RR for each 10 g/d increase in dietary intake of fruit fibre was 0.95 (95 % CI 0.71, 1.27) with no evidence of heterogeneity ( $I^2 = 0$  %, P = 0.91). Small study effects, such as publication bias, were not evident with Egger's test (P = 0.49 incident).

*Subgroup and sensitivity analyses*. In subgroup analysis by location of cancers, the associations were generally similar between distal and rectal cancers (online Supplementary Fig. S4). Sensitivity analyses excluding one study at a time did not change the results materially (data not shown)

# Discussion

Our dose–response meta-analysis of ten prospective cohort studies supports linear inverse associations between cereal/ grain fibre and colorectal cancer risk and between fruit and vegetable fibres and incident colorectal adenoma risk. For vegetable and fruit fibres, our data suggested possible non-linear relationships (e.g. plateau effect) with colorectal cancer risk showing no further reduction in risk beyond 7 g/d intake of vegetable fibre and 5 g/d intake of fruit fibre. NS British Journal of Nutrition

(a)

(b)

8

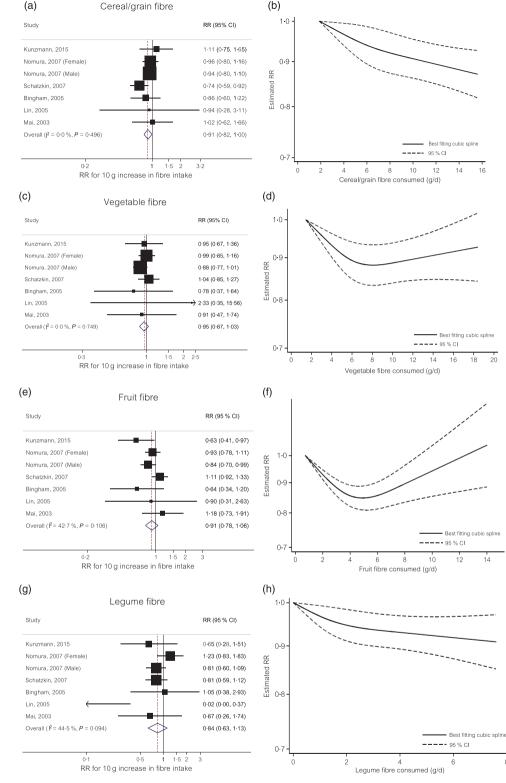


Fig. 2. Linear and non-linear dose-response meta-analyses of four different dietary fibre sources and colorectal cancer risk. (a) Linear dose-response for cereal/ grain fibre; (b) non-linear dose-response for cereal/grain fibre; (c) linear dose-response for vegetable fibre; (d) non-linear dose-response for vegetable fibre; (e) linear dose-response for fruit fibre; (f) non-linear dose-response for fruit fibre; (g) linear dose-response for legume fibre; (h) non-linear dose-response for legume fibre. RR, relative risk.

MS British Journal of Nutrition

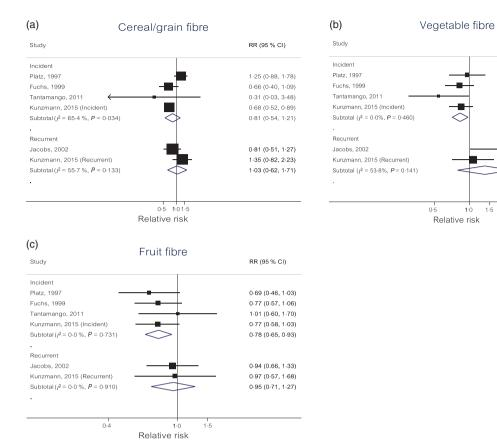


Fig. 3. Linear dose-response meta-analyses of three different dietary fibre sources and colorectal adenoma risk by incident and recurrent adenomas: (a) cereal/grain fibre; (b) vegetable fibre; (c) fruit fibre.

Our findings are consistent with those from a previous metaanalysis which included eight prospective studies of cereal fibre and reported a 10% reduced colorectal cancer risk associated with every 10 g/d increase in cereal fibre intake<sup>(6)</sup>. Although this previous analysis included three studies that do not overlap with our analysis, the magnitude of summary estimate was almost identical with ours. Similarly, a pooled analysis of thirteen prospective cohort studies<sup>(4)</sup> reported a suggestive inverse association of cereal fibre and whole grains with rectal cancer but no association with other fibre sources. The lack of evident association found with individual fibre sources other than cereal/grain fibres suggests that the inverse association of total dietary fibre with colorectal cancer risk shown in multiple observational studies<sup>(2-5)</sup> may have been driven by the protective effects of cereal/grain fibre. However, it is also possible that the associations with individual fibre sources may have been masked in the analyses assuming linearity if the true underlying associations are non-linear (e.g. U-shape). In the present study, we performed a non-linear dose-response meta-analysis and observed suggestive non-linear relationships of fruit and vegetable fibres with colorectal cancer risk.

Dietary fibres are heterogeneous in respect to chemical composition, physicochemical properties, and solubility. For example, fibres may present different chemical compositions and physicochemical properties based on the degree of polymerisation<sup>(42)</sup>, and thus the effects of different fibre sources on colorectal cancer risk may vary depending on these properties. Certain fibre sources (e.g. cereal fibres) that are more often consumed together with starch may also contribute to glycaemic load reduction at a greater extent than other fibre sources (e.g. vegetable fibre) that are separately consumed. In addition, the location of microbial fermentation in the gastrointestinal tract is affected by the solubility of dietary fibre<sup>(42)</sup>. Pectin, which is naturally found in fruits, is readily metabolised by bacteria in the proximal gastrointestinal tract, whereas cellulose, which is present in grains and vegetables, is less soluble and can be fermented in the distal gastrointestinal tract<sup>(43)</sup>. Thus, dietary fibres originated from different sources such as grains, vegetables and fruits may differentially impact microbial community diversity. In the present meta-analysis, we stratified by the tumour site (proximal, distal, rectal) as the etiology may vary by the location, and we found that the inverse association of total dietary fibre was restricted to distal and rectal cancers. This finding further supports the relative importance of cereal/grain fibre (high in insoluble fibre) over other fibre sources as these fibres are more likely to influence distal and rectal cancers. Furthermore, cereal/grain fibres, which are high in insoluble fibres, may bind carcinogens and reduce transit time of faeces through the bowel to a greater extent. However, future studies are needed to confirm the heterogeneous effects of fibres by solubility.

Colorectal adenoma is a precursor lesion of colorectal cancer and thus risk factors associated with adenomas are likely to influence the early stages in the process of malignant transformation. Randomised clinical trials of fibre supplementation

RR (95 % CI)

0.96 (0.67, 1.39)

0.82 (0.62, 1.10)

0.54 (0.30, 0.99)

0.85 (0.67, 1.08)

0.84 (0.71, 0.98)

1.92 (1.02, 3.60)

1.09 (0.71, 1.65)

1.37 (0.79, 2.37)

Downloaded from https://www.cambridge.org/core, IP address: 123.243.190.57, on subject to the Cambridge Core terms of use, available at https://www.cambridge.org/core/terms. https://doi.org/10.1017/S0007114519001454

(wheat-bran cereal) have reported no association with recurrent adenoma<sup>(44,45)</sup>: however, the evidence does not exclude the possible protective effect of fibre intake from other specific dietary source and the effect on incident adenoma. In a dietary intervention trial<sup>(46)</sup>, increased fibre intake from dry beans was associated with a reduced risk of advanced adenoma recurrence and the protective effect was observed at a level much higher than the usual consumption levels reported in most observational studies. The possible threshold effect of legume fibre may partly explain the lack of association we observed in our meta-analysis of legume fibre and colorectal cancer risk as the ranges of intake levels were much lower in the studies included. Only few studies exist for legume fibre and adenoma partly due to very low levels of legume fibre intake in most populations<sup>(2,3,36-38)</sup>. In the present meta-analysis, fruit and vegetable fibres were significantly associated with a reduced risk of incident colorectal adenoma, although it was only weakly associated with colorectal cancer risk. All fibre sources were not associated with the risk of recurrent colorectal adenoma. Fibre sources with different properties may influence different stages in the adenoma-carcinoma sequence. Our data suggest that fruit and vegetable fibres are likely to act upon the early stages in the process and cereal/grain fibre is likely to influence later stages in the process of malignant transformation. As observed in our analysis, factors that are strongly associated with adenoma are not necessarily as strongly associated with carcinoma, as most adenomas do not progress to invasive carcinoma. Future studies with longer time lag analysis are needed to clarify the effects of fibre sources on cancer v. adenoma.

NS British Journal of Nutrition

Our study has several limitations. First, we cannot exclude the possibility of residual confounding by other dietary or lifestyle factors, such as folate and red meat intake, if the individual studies included in our meta-analysis did not inadequately adjust for them. However, in our subgroup analysis, the inverse association between cereal/grain fibre and colorectal cancer risk remained statistically significant in the folate-adjusted stratum. Second, publication bias can be a problem in a meta-analysis; however, all of our analyses indicated no evidence of publication bias based on Egger's test. Third, dietary assessment of nutrients is a challenging task and thus measurement errors in the intake of dietary fibre may have influenced our results. All studies included in our meta-analysis used FFQ to assess dietary intake of fibre. In previous studies that corrected for measurement  $\operatorname{errors}^{(1,4)}$ , the associations between fibre intake and colorectal cancer risk became stronger. These results suggest that the measurement errors in our meta-analysis are also likely to underestimate the associations. The definition and calculation of dietary fibre may also differ between studies contributing the heterogeneity in results. However, we found no evidence of high heterogeneity in our results. Dietary fibre intake in our study mainly refers to naturally occurring fibre because the original studies included in this meta-analysis did not assess the intake of added fibre (e.g. Metamucil). As the updated report published by the World Cancer Research Fund/American Institute for Cancer Research in 2018<sup>(7)</sup> defined dietary fibre as including both naturally occurring and added fibres, future studies are needed to examine the effects of added fibre on colorectal cancer and adenoma risks. Lastly, because individual fibre sources are correlated with each other, mutual adjustment for each other in regression models could have allowed us to examine the independent effects of individual fibre sources but none of the studies included has examined the independent effect.

Despite the limitations, the present study has important strengths. To the best of our knowledge, the present study is the first dose-response meta-analysis of prospective studies that examined both linear and non-linear relationships of dietary fibre intake from individual food sources in relation to colorectal cancer risk. A previous meta-analysis of dietary fibre<sup>(6)</sup> did not evaluate non-linear dose-response relationships separately for each individual fibre source, because their main aim was to examine the relationship of total fibre. In contrast, the main aims of our study were to examine the relative importance of fibre sources and evaluate the shape of the relationships to provide evidence for the optimal ranges of fibre intake. In order to achieve our aims, we carefully designed the criteria for study inclusion and performed various subgroup analyses (e.g. distal v. rectal, with v. without folate adjustment). By including prospective cohort studies only, we reduced recall bias and selection bias that are potential limitations in retrospective studies. In a previous meta-analysis of colorectal adenoma<sup>(24)</sup>, there was discrepancy in results by study design possibly due to these biases in case-control studies. Further, by restricting analysis to studies that reported all fibre sources, we increased comparability between results from different fibre sources.

In summary, our dose–response meta-analysis of ten prospective cohorts supports potential protective effects of cereal/grain fibre against colorectal cancer and fruit and vegetable fibres against incident colorectal adenoma. The United States Department of Agriculture Dietary Reference Intakes recommends adults to consume 14 g of dietary fibre per 1000 kcal (4184 kJ) intake, which is equivalent to a daily intake of approximately 25 g for women and 38 g for men. Our data suggest that, although all fibre sources may provide some benefits, the evidence for colorectal cancer prevention is strongest for fibre from cereals/grains. However, further studies are needed to confirm the independent effect of each individual fibre source in relation to cancer risk.

# Supplementary material

For supplementary material/s referred to in this article, please visit https://doi.org/10.1017/S0007114519001454

# Acknowledgements

H. O. is supported by a Korea University Grant K1808781; N. K. was supported by funding from the National Research Foundation of Korea (NRF-2018R1C1B6008822; NRF-2018R1A4A1022589) and the Dongguk University Research Fund of 2017.

H. O. and H. K. collected, analysed and interpreted the data, and drafted the manuscript. D. L. and A. L. collected and interpreted the data and drafted the manuscript. E. G. and S. K. interpreted the data and drafted the manuscript. N. K. analysed and interpreted the data and drafted the manuscript.

None of the authors has any conflicts of interest to declare.

# References

- 1. Bingham SA, Day NE, Luben R, et al. (2003) Dietary fibre in food and protection against colorectal cancer in the European Prospective Investigation into Cancer and Nutrition (EPIC): an observational study. Lancet 361, 1496-1501.
- 2. Bingham SA, Norat T, Moskal A, et al. (2005) Is the association with fiber from foods in colorectal cancer confounded by folate intake? Cancer Epidemiol Biomarkers Prev 14, 1552-1556.
- 3. Kunzmann AT, Coleman HG, Huang WY, et al. (2015) Dietary fiber intake and risk of colorectal cancer and incident and recurrent adenoma in the prostate, lung, colorectal, and ovarian cancer screening trial. Am J Clin Nutr 102, 881-890.
- Park Y, Hunter DJ, Spiegelman D, et al. (2005) Dietary fiber 4 intake and risk of colorectal cancer: a pooled analysis of prospective cohort studies. JAMA 294, 2849-2857
- Nomura AM, Hankin JH, Henderson BE, et al. (2007) Dietary 5 fiber and colorectal cancer risk: the multiethnic cohort study. Cancer Causes Control 18, 753-764.
- Aune D, Chan DS, Lau R, et al. (2011) Dietary fibre, whole grains, and risk of colorectal cancer: systematic review and dose-response meta-analysis of prospective studies. BMJ 343, d6617.
- World Cancer Research Fund/American Institute for Cancer 7. Research (2018) Diet, Nutrition, Physical Activity and Cancer: A Global Perspective. Continuous Update Project Expert Report 2018. https://www.wcrf.org/dietandcancer
- 8. Lupton JR & Turner ND (1999) Potential protective mechanisms of wheat bran fiber. Am J Med 106, 248-278.
- 9. Cummings JH, Bingham SA, Heaton KW, et al. (1992) Fecal weight, colon cancer risk, and dietary intake of nonstarch polysaccharides (dietary fiber). Gastroenterology 103, 1783-1789.
- Harris PJ & Ferguson LR (1993) Dietary fibre: its composition and role in protection against colorectal cancer. Mutat Res **290**, 97–110.
- Kritchevsky D (1995) Epidemiology of fibre, resistant starch 11. and colorectal cancer. Eur J Cancer Prev 4, 345-352.
- Walker AR, Walker BF & Walker AJ (1986) Faecal pH, dietary 12 fibre intake, and proneness to colon cancer in four South African populations. Br J Cancer 53, 489-495.
- 13. Sengupta S, Muir JG & Gibson PR (2006) Does butyrate protect from colorectal cancer? J Gastroenterol Hepatol 21, 209-218.
- Lipkin M, Reddy B, Newmark H, et al. (1999) Dietary factors in 14. human colorectal cancer. Annu Rev Nutr 19, 545-586.
- 15. Gamet L, Daviaud D, Denis-Pouxviel C, et al. (1992) Effects of short-chain fatty acids on growth and differentiation of the human colon-cancer cell line HT29. Int J Cancer 52, 286-289.
- 16. Segata N (2015) Gut microbiome: westernization and the disappearance of intestinal diversity. Curr Biol 25, R611-R613.
- Feng Q, Liang S, Jia H, et al. (2015) Gut microbiome develop-17 ment along the colorectal adenoma-carcinoma sequence. Nat Commun 6, 6528.
- Flemer B, Lynch DB, Brown JM, et al. (2017) Tumour-associated 18. and non-tumour-associated microbiota in colorectal cancer. Gut **66**, 633-643.
- Wang T, Cai G, Qiu Y, et al. (2012) Structural segregation of gut 19. microbiota between colorectal cancer patients and healthy volunteers. ISME J 6, 320-329.
- Martinez ME, McPherson RS, Annegers JF, et al. (1996) 20 Association of diet and colorectal adenomatous polyps: dietary fiber, calcium, and total fat. Epidemiology 7, 264-268.
- 21. Tantamango YM, Knutsen SF, Beeson L, et al. (2011) Association between dietary fiber and incident cases of colon polyps: the adventist health study. Gastrointest Cancer Res 4, 161 - 167.

- 22. Haile RW, Witte JS, Longnecker MP, et al. (1997) A sigmoidoscopy-based case-control study of polyps: macronutrients, fiber and meat consumption. Int J Cancer 73, 497-502.
- 23 Peters U, Sinha R, Chatterjee N, et al. (2003) Dietary fibre and colorectal adenoma in a colorectal cancer early detection programme. Lancet 361, 1491-1495.
- 24. Ben Q, Sun Y, Chai R, et al. (2014) Dietary fiber intake reduces risk for colorectal adenoma: a meta-analysis. Gastroenterology 146, 689-699 e686.
- 25. Stroup DF, Berlin JA, Morton SC, et al. (2000) Meta-analysis of observational studies in epidemiology: a proposal for reporting. Meta-analysis Of Observational Studies in Epidemiology (MOOSE) group. JAMA 283, 2008-2012.
- 26. Greenland S & Longnecker MP (1992) Methods for trend estimation from summarized dose-response data, with applications to meta-analysis. Am J Epidemiol 135, 1301-1309.
- 27. DerSimonian R & Laird N (1986) Meta-analysis in clinical trials. Control Clin Trials 7, 177-188.
- 28. Harrell FE, Jr., Lee KL & Pollock BG (1988) Regression models in clinical studies: determining relationships between predictors and response. J Natl Cancer Inst 80, 1198-1202.
- 29. Orsini N & Greenland S (2011) A procedure to tabulate and plot results after flexible modeling of a quantitative covariate. Stata Journal 11, 1-29.
- 30 White IR (2009) Multivariate random-effects meta-analysis. Stata Journal 9, 40-56.
- 31. Higgins JP & Thompson SG (2002) Quantifying heterogeneity in a meta-analysis. Stat Med 21, 1539-1558.
- Higgins JP, Thompson SG, Deeks JJ, et al. (2003) Measuring 32. inconsistency in meta-analyses. BMJ 327, 557-560.
- 33. Nuesch E, Trelle S, Reichenbach S, et al. (2010) Small study effects in meta-analyses of osteoarthritis trials: meta-epidemiological study. BMJ 341, c3515.
- 34. Sterne JA, Gavaghan D & Egger M (2000) Publication and related bias in meta-analysis: power of statistical tests and prevalence in the literature. J Clin Epidemiol 53, 1119-1129.
- 35. Egger M, Davey Smith G, Schneider M et al. (1997) Bias in meta-analysis detected by a simple, graphical test. BMJ 315, 629-634.
- 36. Schatzkin A, Mouw T, Park Y, et al. (2007) Dietary fiber and whole-grain consumption in relation to colorectal cancer in the NIH-AARP Diet and Health Study. Am J Clin Nutr 85, 1353-1360
- 37. Lin J, Zhang SM, Cook NR, et al. (2005) Dietary intakes of fruit, vegetables, and fiber, and risk of colorectal cancer in a prospective cohort of women (United States). Cancer Causes Control 16, 225-233.
- 38. Mai V, Flood A, Peters U, et al. (2003) Dietary fibre and risk of colorectal cancer in the Breast Cancer Detection Demonstration Project (BCDDP) follow-up cohort. Int J Epidemiol 32, 234-239.
- 39. Fuchs CS, Giovannucci EL, Colditz GA, et al. (1999) Dietary fiber and the risk of colorectal cancer and adenoma in women. N Engl J Med 340, 169-176.
- 40. Platz EA, Giovannucci E, Rimm EB, et al. (1997) Dietary fiber and distal colorectal adenoma in men. Cancer Epidemiol Biomarkers Prev 6, 661-670.
- 41. Jacobs ET, Giuliano AR, Roe DJ, et al. (2002) Baseline dietary fiber intake and colorectal adenoma recurrence in the wheat bran fiber randomized trial. J Natl Cancer Inst 94, 1620-1625.
- 42. Holscher HD (2017) Dietary fiber and prebiotics and the gastrointestinal microbiota. Gut Microbes 8, 172-184.

# 614

**W** British Journal of Nutrition



Downloaded from https://www.cambridge.org/core, IP address: 123.243.190.57, on subject to the Cambridge Core terms of use, available at https://www.cambridge.org/core/terms. https://doi.org/10.1017/S0007114519001454

- 43. Koropatkin NM, Cameron EA & Martens EC (2012) How glycan metabolism shapes the human gut microbiota. *Nat Rev Microbiol* **10**, 323–335.
- 44. Alberts DS, Martinez ME, Roe DJ, *et al.* (2000) Lack of effect of a high-fiber cereal supplement on the recurrence of colorectal adenomas. Phoenix Colon Cancer Prevention Physicians' Network. *N Engl J Med* **342**, 1156–1162.
- 45. MacLennan R, Macrae F, Bain C, *et al.* (1995) Randomized trial of intake of fat, fiber, and beta carotene to prevent colorectal adenomas. *J Natl Cancer Inst* **87**, 1760–1766.
- Lanza E, Hartman TJ, Albert PS, *et al.* (2006) High dry bean intake and reduced risk of advanced colorectal adenoma recurrence among participants in the Polyp Prevention Trial. *J Nutr* **136**, 1896–1903.